

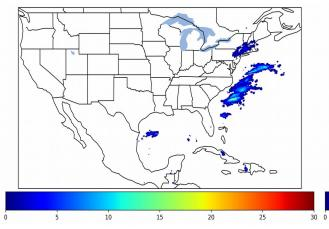
Geostationary Lightning Mapper Gridded Products Daily Summary Overall Summary Statistics for 1200Z-1200Z ending on 12/31/2019



- 2.2% of grid cells detected lightning –
- 98.0% of the day had GLM coverage -
- Duration of GLM outage(s): 29

29 minute(s)

Fraction of the Day With Lightning (%)



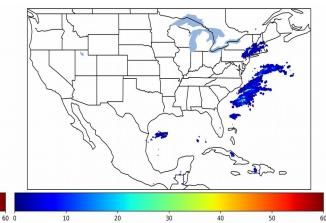
Mean 5-min FED

30

10

20

Max 5-min FED



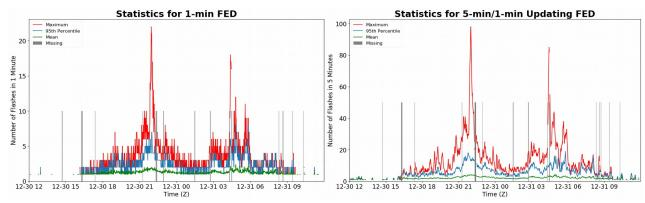
FED Summary Statistics

1-min FED

Max 1-min FED:**22 flashes/min**Max min-to-min increase:**7 flashes**

5-min/1-min Updating FED

Max 5-min FED: **98 flashes/5min** Max min-to-min increase: **20 flashes**



- 2000

50

Total Optical Energy and Average Flash Area Summary Statistics

5-min/1-min Updating TOE

 Max 5-min TOE:
 133.6 fJ

 Max min-to-min increase:
 61.0 fJ

5-min/1-min Updating AFA

 Max 5-min AFA:
 6239.0 km^2

 Max min-to-min increase:
 5076.0 km^2