

Geostationary Lightning Mapper Gridded Products Daily Summary

Overall Summary Statistics for 1200Z-1200Z ending on 04/27/2020



13.4% of grid cells detected lightning -

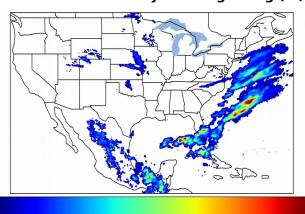
100.0%

of the day had GLM coverage -

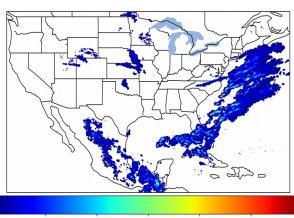
Duration of GLM outage(s):

0 minute(s)

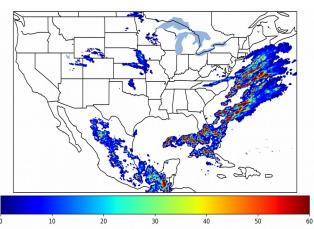




Mean 5-min FED



Max 5-min FED



FED Summary Statistics

1-min FED

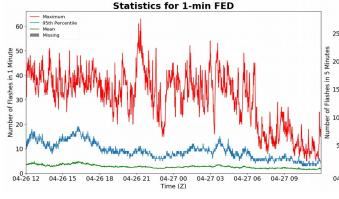
Max 1-min FED: **63 flashes/min**

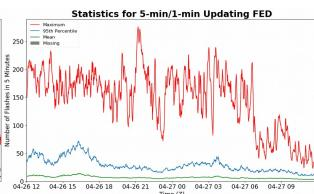
Max min-to-min increase: 21 flashes

5-min/1-min Updating FED

Max 5-min FED: 276 flashes/5min

Max min-to-min increase: 42 flashes





Total Optical Energy and Average Flash Area Summary Statistics

5-min/1-min Updating TOE

Max 5-min TOE: **196.6 fl**

Max min-to-min increase:

195.6 fl

5-min/1-min Updating AFA

Max 5-min AFA: **9044.0 km^2**

Max min-to-min increase: 6494.0 km^2