

Geostationary Lightning Mapper Gridded Products Daily Summary

Overall Summary Statistics for 1200Z-1200Z ending on 07/23/2020



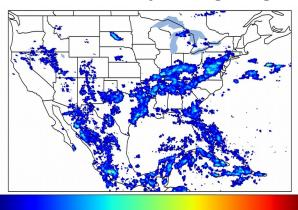
of grid cells detected lightning -

41.0%

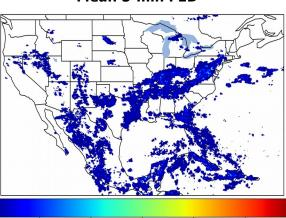
of the day had GLM coverage -

Duration of GLM outage(s): 849 minute(s

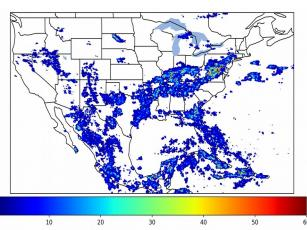
Fraction of the Day With Lightning (%)



Mean 5-min FED



Max 5-min FED



FED Summary Statistics

1-min FED

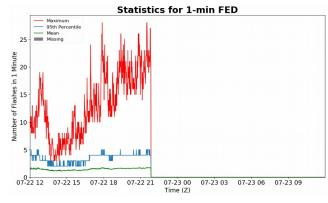
Max 1-min FED: 28 flashes/min

Max min-to-min increase: 15 flashes

5-min/1-min Updating FED

Max 5-min FED: 125 flashes/5min

Max min-to-min increase: 23 flashes





Total Optical Energy and Average Flash Area Summary Statistics

5-min/1-min Updating TOE

Max 5-min TOE:

Max min-to-min increase:

104.6 fl

52.1 fJ

5-min/1-min Updating AFA

Max 5-min AFA:

6479.0 km²

Max min-to-min increase:

4307.0 km²